

## AT/18 Ultra Miniature Triaxial IEPE Accelerometer

1mV/g up to 25mV/g ±10%

1.2gm

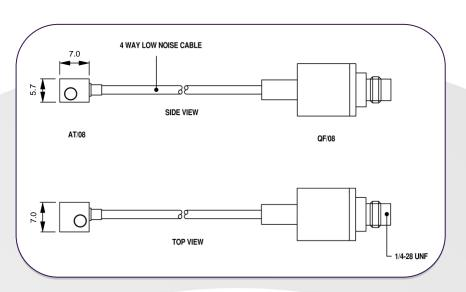
200°C Max Temp



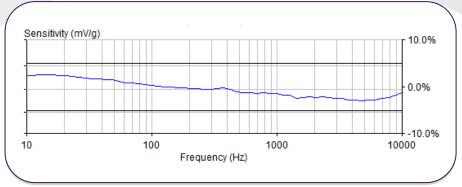
An Ultra-lightweight miniature triaxial IEPE vibration transducer comprising of voltage output piezo-electric three accelerometer elements mounted orthogonally within a stainless steel block. The use of independent shear sensing elements ensures a rugged and repeatable triaxial measurement under the most extreme conditions. This design will outperform single element devices. The AT/18 uses high temperature piezo-ceramics as standard ensure thermal stability. accelerometer features a 1m integral cable which terminates with the industry standard 1/4-28 UNF plug. Extension cable assemblies of any length can be provided breaking out to 3 BNC plugs.

Standard sensitivity options are from 1mV/g up to 25mV/g.

The AT/18 triaxial IEPE accelerometer may also include additional optional features such as TEDS, a ground isolated base and low outgassing for use in vacuum applications.



#### **Typical Frequency Response:**



#### **Optional Extras**

TEDS 🗸

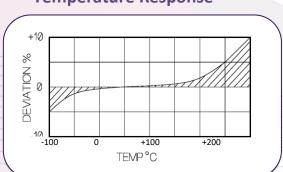
Ground isolated base

Low outgassing

#### **Typical Spectral Noise**

# (10mV/g) 1Hz 987μg/VHz 10Hz 282μg/VHz 100Hz 84.3μg/VHz 1kHz 39.2μg/VHz 10kHz 39.1μg/VHz

#### **Temperature Response**



**DJB Instruments (UK) Ltd** 

(V)

Finchley Avenue, Mildenhall, Suffolk IP28 7BG Tel Email Web

A UK company with UK-based manufacturing, assembly and calibration in-house.

+44 (0)1638 712 288 sales@djbinstruments.com www.djbinstruments.com

Issue 10 (2023)





### AT/18 Ultra Miniature Triaxial IEPE Accelerometer

1mV/g up to 25mV/g ±10%

1.2gm

200°C Max Temp



	Metric			Imperial		
Voltage Sensitivity @ 20°c ±10%	0.1mV/(m/s²)	1.02mV/(m/s²)	2.55mV/(m/s²)	1mV/g	10mV/g	25mV/g
Resonant Frequency	≥58kH:			Z		
Typical Frequency Response ±5% ±10%	1Hz – 12kHz 0.7Hz – 14kHz	2Hz – 12kHz 1Hz – 14kHz	2Hz – 12kHz 1Hz – 14kHz	1Hz – 12kHz 0.7Hz – 14kHz	2Hz – 12kHz 1Hz – 14kHz	2Hz – 12kHz 1Hz – 14kHz
Cross Axis Error	≤5% max					
Temperature Range	Sensor -50 / +200°C Connector -50 / +125°C			Sensor -58 / +392°F Connector -58 / +257°F		
Voltage Sensitivity deviation (20°C / 68°F)	-5% @ -50°C +10% @ +200°C			-5% @ -58°F +10% @ +392°F		
Supply Voltage	15V <sub>DC</sub> to 35V <sub>DC</sub> standard					
Supply Current	2-20mA					
Bias Voltage (20°C / 68°F)	10V <sub>DC</sub> to 14V <sub>DC</sub>					
Broadband resolution (grms)	0.005				0.005	
Amplitude linearity (%FS)	≤2%			≤2%		
Shock limit	98066m/s²			10000g		
Saturation limit (equiv. g)	49033m/s <sup>2</sup>	4903m/s <sup>2</sup>	1961m/s²	5000g	500g	200g
Case Material	Stainless Steel					
Mounting	Adhesive					
Electrical isolation @ 100V	1 x 10 <sup>9</sup> Ω (isolated base only)					
Weight <sup>†</sup> ±5%	1.2g			0.04oz		
Case Seal	Welded					
Size <sup>†</sup> ±0.1mm	7 x 7 x 5.6mm			0.275 x 0.275 x 0.220in		
Connector	1m low noise Integral Cable with 1/4-28 UNF plug					

The AT/18 triaxial IEPE accelerometer is an ultra-lightweight and miniature accelerometer and by its nature should be handled with care and suitable consideration made by the user to the cable positioning and fixing. For best results the cable should be fixed to avoid noise issues and once installed minimal handling of the cable during testing. The human body can generate significant static electrical charge, handling of the cable can cause spurious signals, ensure the system is correctly earthed.

Removal should be done carefully and excess adhesive removed without damaging the surface of the accelerometer.

**DJB** Instruments (UK) Ltd Finchley Avenue,

Mildenhall, Suffolk IP28 7BG

Tel Email Web

+44 (0)1638 712 288 sales@djbinstruments.com www.djbinstruments.com

Issue 10 (2023) ISO 9001



ISO 9001 - 00025363